

## villanova by Donna Hammell




## villanova by Donna Hammell




Printed by PCStitch

## villanova by Donna Hammell



0 N January 2013



04 N January 2013

## villanova

Author:	Donna Hammell			
Copyright:	January 2013			
Website:	www.donnascrochetshoppe.com			
Grid Size:	240W x 240H			
Design Area:	24.00" x 30.00" (240 x 240 stitches)			
Legend: [2] RHS	312 Black	[2] RHS 316 Soft White	[2] RHS 385 Royal	2] RHS 512 Turqua

Instructions for using the graph.

GAUGE= 5 STS = 1" 4 ROWS = 1"

I USED SIZE "H" AFGHAN HOOK, USE WHATEVER SIZE GIVES YOU THE CORRECT GAUGE. CAN BE DONE IN AFGHAN STITCH OR SINGLE CROCHET.

EACH SQUARE ON THE GRAPH REPRESENTS 1 STITCH. FOR SINGLE CROCHET READ THE CHART FROM RIGHT TO LEFT, AND THEN LEFT TO RIGHT. IF USING AFGHAN STITCH ALWAYS READ FROM THE RIGHT.

TO START: CHAIN ONE MORE STITCH THAN GRAPH.

YOU WILL NEED TO ADD STITCHES TO MAKE THE PIECE WIDER, AND ADD ROWS TO MAKE IT LONGER. THE DESIGN IS CENTERED, SO ADD STITCHES EVENLY TO BOTH SIDES.

ESTIMATED RED HEART YARN NEEDED: BLACK: 2 OUNCES WHITE:10 OUNCES TURQUA: 1 OUNCE BLUE: 50 OUNCES