




## university\_illinois by Donna Hammell



Printed by PCStitch





## university\_illinois

Author:	Donna Hammell			
Copyright:	March 2013			
Website:	www.donnascrochetshoppe.com			
Grid Size:	240W x 240H			
Design Area:	24.00" x 30.00" (240 x 240 stitches)			
Legend: [2] RHS	254 Pumpkin	[2] RHS 385 Roy	/al 🗌 [2] RHS	316 Soft White

Instructions for using the graph.

GAUGE= 5 STS = 1" 4 ROWS = 1"

I USED SIZE "H" AFGHAN HOOK, USE WHATEVER SIZE GIVES YOU THE CORRECT GAUGE. CAN BE DONE IN AFGHAN STITCH OR SINGLE CROCHET.

EACH SQUARE ON THE GRAPH REPRESENTS 1 STITCH. FOR SINGLE CROCHET READ THE CHART FROM RIGHT TO LEFT, AND THEN LEFT TO RIGHT. IF USING AFGHAN STITCH ALWAYS READ FROM THE RIGHT.

TO START: CHAIN ONE MORE STITCH THAN GRAPH

ESTIMATED YARN WHITE: 48 OUNCES PUMPKIN: 8 OUNCES ROYAL BLUE: 8 OUNCES