

morgan_state_university

Author: Copyright: Website: Grid Size: Design Area:	200W x 200H	l chetshoppe.com (200 x 200 stitches)		
Legend:	385 Royal	[2] RHS 254 Pumpkin	[2] RHS	316 Soft White

Instructions for using the graph.

GAUGE= 5 STS = 1" 4 ROWS = 1"


I USED SIZE "H" AFGHAN HOOK, USE WHATEVER SIZE GIVES YOU THE CORRECT GAUGE. CAN BE DONE IN AFGHAN STITCH OR SINGLE CROCHET.

EACH SQUARE ON THE GRAPH REPRESENTS 1 STITCH. FOR SINGLE CROCHET READ THE CHART FROM RIGHT TO LEFT, AND THEN LEFT TO RIGHT. IF USING AFGHAN STITCH ALWAYS READ FROM THE RIGHT.


TO START: CHAIN ONE MORE STITCH THAN GRAPH.


YOU WILL NEED TO ADD STITCHES TO MAKE THE PIECE WIDER, AND ADD ROWS TO MAKE IT LONGER. THE DESIGN IS CENTERED, SO ADD STITCHES EVENLY TO BOTH SIDES.

ESTIMATED RED HEART YARN NEEDED: ROYAL BLUE :6 OUNCES/250 YDS WHITE:46 OUNCES/2315 YDS PUMPKIN: 1 OUNCE/40 YDS



August 2022





Legend:

