




Page: 1 Printed by PCStitch



Printed by PCStitch Page: 2



Printed by PCStitch Page: 3



Printed by PCStitch Page: 4

hammarskjold school

Author: Donna Hammell Copyright: September 2013

Website: www.donnascrochetshoppe.com

Grid Size: 240W x 240H

Design Area: 24.00" x 30.00" (240 x 240 stitches)

Legend:

[2] RHS 368 Paddy Green [2] RHS 316 Soft White

Instructions for using the graph.

GAUGE= 5 STS = 1" 4 ROWS = 1"

I USED SIZE "H" AFGHAN HOOK,USE WHATEVER SIZE GIVES YOU THE CORRECT GAUGE. CAN BE DONE IN AFGHAN STITCH OR SINGLE CROCHET.

EACH SQUARE ON THE GRAPH REPRESENTS 1 STITCH. FOR SINGLE CROCHET READ THE CHART FROM RIGHT TO LEFT, AND THEN LEFT TO RIGHT. IF USING AFGHAN STITCH ALWAYS READ FROM THE RIGHT.

TO START: CHAIN ONE MORE STITCH THAN GRAPH.

IF YOU NEED TO ADD STITCHES TO MAKE THE PIECE WIDER, AND ADD ROWS TO MAKE IT LONGER. THE DESIGN IS CENTERED, SO ADD STITCHES EVENLY TO BOTH SIDES.

ESTIMATED YARN NEEDED: GREEN:41 OUNCES SOFT WHITE:20 OUNCES