
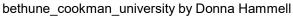
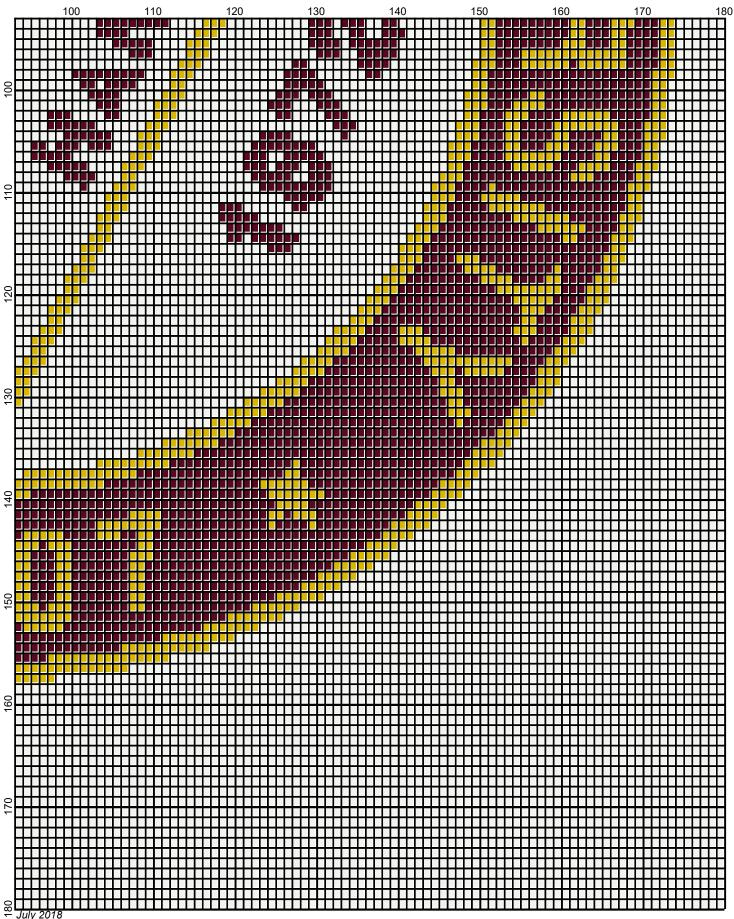




Printed by PCStitch







bethune_cookman_university

Author: Company: Copyright: Website: Grid Size: Design Area:	Donna Hammell Donna's Crochet July 2018 www.donnascroc 180W x 180H 18.00" x 22.50" (
Legend: [2] RHS	321 Gold	[2] RHS	376 Burgundy	[2] RHS	316 Soft White

Instructions for using the graph.

GAUGE= 5 STS = 1" 4 ROWS = 1"

I USED SIZE "H" AFGHAN HOOK, USE WHATEVER SIZE GIVES YOU THE CORRECT GAUGE. CAN BE DONE IN AFGHAN STITCH OR SINGLE CROCHET.

EACH SQUARE ON THE GRAPH REPRESENTS 1 STITCH. FOR SINGLE CROCHET READ THE CHART FROM LEFT TO RIGHT. IF USING AFGHAN STITCH ALWAYS READ FROM THE RIGHT.

TO START: CHAIN ONE MORE STITCH THAN GRAPH.

IF YOUNEED TO ADD STITCHES TO MAKE THE PIECE WIDER, AND ADD ROWS TO MAKE IT LONGER. THE DESIGN IS CENTERED, SO ADD STITCHES EVENLY TO BOTH SIDES.

ESTIMATED RED HEART YARN BURGUNDY/MAROON: 10 OUNCES GOLD: 6 OUNCES WHITE: 28 OUNCES